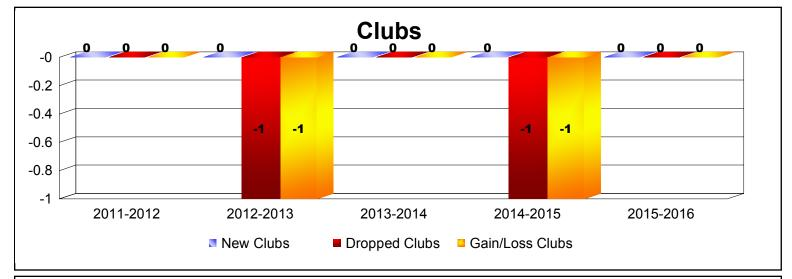
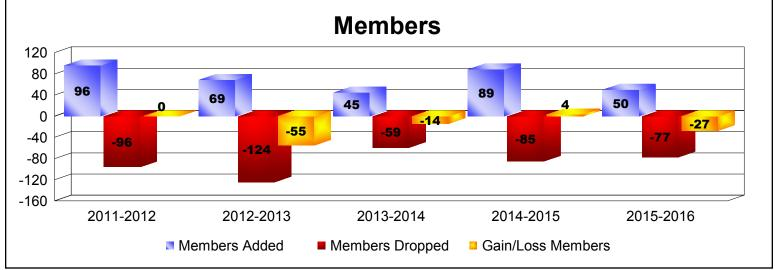
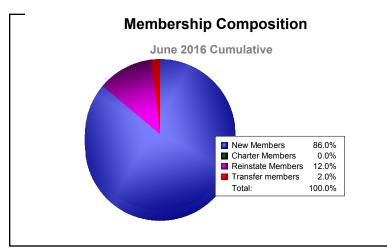
District 43 Y

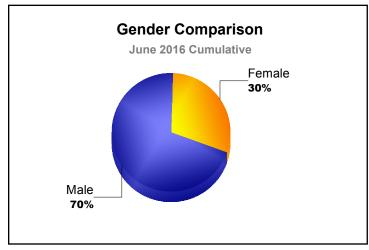
As of June 2016 Cumulative

Year	New Clubs	Dropped Clubs	Gain/ Loss Clubs	New Members	Charter Members	Reinstate Members	Transfer Members	Total Member Added	Total Members Dropped	Gain/ Loss Members
2011-2012	0	0	0	82	0	4	10	96	-96	0
2012-2013	0	-1	-1	57	0	11	1	69	-124	-55
2013-2014	0	0	0	42	0	1	2	45	-59	-14
2014-2015	0	-1	-1	84	0	4	1	89	-85	4
2015-2016	0	0	0	43	0	6	1	50	-77	-27
Average	0	0	0	62	0	5	3	70	-88	-18









MBR0065 Page 1 of 1 9/15/2016 10:46:27AM